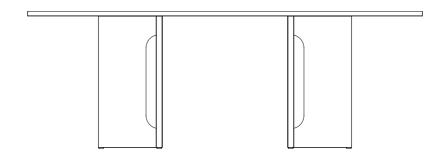
Androgyne Dining Table, Rectangular by Danielle Siggerud





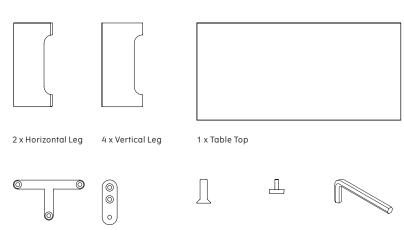
Congratulations on your table designed by Danielle Siggerud.

We hope you will enjoy using this item and follow these instructions to ensure correct assembly.

These instructions are provided for your safety.

It is important that the instructions are read carefully and completely before assembling.

COMPONENT OVERVIEW



24 x Screws

IMPORTANT INFORMATION

6 x Base / Table Top

Brackets

CAUTION

2 x Base Brackets

Please ensure that all assembly is done on a soft and flat surface, to ensure that the components will not be damaged/scratched.

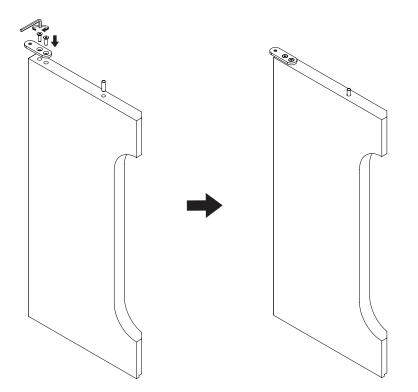
6 x Glide

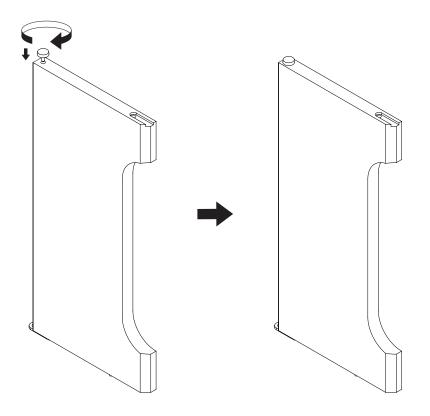
1 x Allen Key

During assembly of the base, loosely tighten screws. When all screws are in place, you may then tighten the screws completly.

CARE AND MAINTENANCE

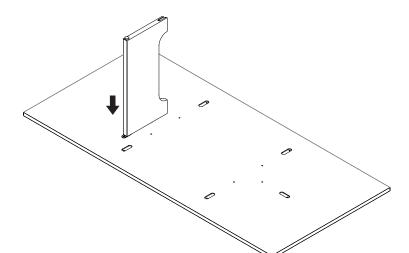
 $Please \ see \ care \ instructions \ on \ www.menuspace.com$



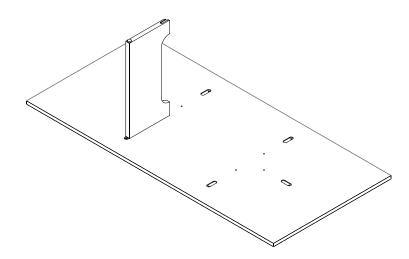


4 MENU ASSEMBLY INSTRUCTIONS

3







(4)

