"Connect is a modular seating system based on the idea of finding perfect proportional connections between the different components of the sofa. The design shows a precise attention to details and has architectural principles derived from modernism. The sleek long lines give the sofa a modern yet timeless expression. Connect the modules to create a sofa of your choice."

— Anderssen & Voll



Designed by Anderssen & Voll / 2012

About the designer Anderssen & Voll are two thirds of the former Norway Says and among the most prominent and

successful Norwegian designers. They have formerly been named both Norwegian

and Scandinavian Designers of the Year in Norway and have received international awards and

recognition for their work with furniture, lighting, and home accessories.

Environment Indoor

Country of Production Slovakia

Preassembled Yes - but assembling of configuration is needed.

Description The Connect Modular Sofa brings a modern perspective to the typology, allowing for its user to

customize the sofa for their exact spatial and aesthetic needs with 11 different modules. Designed with long, elegant lines, the Connect Modular Sofa's details of its small feet underneath for a hovering, light sentiment and pointy corners allow for the design to bring character to any space, all while complementing and enhancing its surroundings. Use the Connect Modular Sofa for a deep,

modern comfort in any home, workplace, lounge area or hospitality setting.

Material Seat and back frame made in wood. Back frame is covered with cold-foam filing and cotton wadding.

Seat is made with zig-zag springs, felt, cold-foam and cotton wadding. Each module is upholstered

in high-quality textiles and are kept together with connecting metal brackets.

Cleaning & Care Remove non-greasy stains by carefully dabbing with a lint-free cloth or sponge wrung out in clean

warm water. If necessary, clean by dabbing with soapy water. Finally, dab the surface with clean water. See kvadrat.dk or nevotex.com for further cleaning and maintenance instructions for your chosen textile. See kvadrat.dk, nevotex.com, Rossini Della Quercia or knoll.com for further cleaning

and maintainance intructions for your chosen textile.

Directional Modules Right and left refers to the side when facing the product from the front.



Dimensions

Left Armrest (A)

Length:	117 cm / 46"
Height:	70 cm / 27.5"
Width:	117 cm / 46"
Depth:	92 cm / 36.25"
Seat Height:	42 cm / 16.5"
Seat Depth:	64 cm / 25.2"
Armrest Height:	56 cm / 22"



Right Armrest (B)

Length:	117 cm / 46"
Height:	70 cm / 27.5"
Width:	117 cm / 46"
Depth:	92 cm / 36.25"
Seat Height:	42 cm / 16.5"
Seat Depth:	64 cm / 25.2"
Armrest Height:	56 cm / 22"



Long Center (C)

117 cm / 46"
70 cm / 27.5"
117 cm / 46"
92 cm / 36.25"
42 cm / 16.5"
64 cm / 25.2"



Length:	92 cm / 36.25"
Height:	70 cm / 27.5"
Width:	92 cm / 36.25"
Depth:	92 cm / 36.25"
Seat Height:	42 cm / 16.5"
Seat Depth:	64 cm / 25.2"



Corner (E) Length:

92 cm / 36.25"
70 cm / 27.5"
92 cm / 36.25"
92 cm / 36.25"
42 cm / 16.5"
64 cm / 25.2"



Left Open-Ended (F)

Length:	117 cm / 46"
Height:	70 cm / 27.5"
Width:	117 cm / 36.25"
Depth:	92 cm / 36.25"
Seat Height:	42 cm / 16.5"
Seat Depth:	64 cm / 25.2"



Right Open-Ended (G)

Length:	117 cm / 46"
Height:	70 cm / 27.5"
Width:	117 cm / 36.25"
Depth:	92 cm / 36.25"
Seat Height:	42 cm / 16.5"
Seat Depth:	64 cm / 25.2"



Long Ottoman (H)

Length:	117 cm / 46"
Height:	70 cm / 27.5"
Width:	117 cm / 46"
Depth:	92 cm / 36.25"
Seat Height:	42 cm / 16.5"
Seat Depth:	64 cm / 25.2"



Short Ottoman (I)

 Length:
 92 cm / 36.25"

 Height:
 70 cm / 27.5"

 Width:
 92 cm / 36.25"

 Depth:
 92 cm / 36.25"

 Seat Height:
 42 cm / 16.5"

 Seat Depth:
 64 cm / 25.2"



Left Armrest Lounge (J)

 Length:
 117 cm / 46"

 Height:
 70 cm / 27.5"

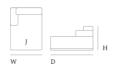
 Width:
 117 cm / 46"

 Depth:
 150 cm / 59"

 Seat Height:
 42 cm / 16.5"

 Seat Depth:
 122 cm / 48"

 Armrest Height:
 56 cm / 22"



Right Armrest Lounge (K)

 Length:
 117 cm / 46"

 Height:
 70 cm / 27.5"

 Width:
 117 cm / 46"

 Depth:
 150 cm / 59"

 Seat Height:
 42 cm / 16.5"

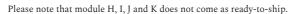
 Seat Depth:
 122 cm / 48"

 Armrest Height:
 56 cm / 22"



Ready-to-ship

Remix 123



Made-to-order

This product can be upholstered in the following textiles: Canvas, Clara, Clay, Colline, Divina, Divina MD, Divina Melange, Ecriture, Fiord, Hallingdal, Ocean, Planum, Remix, Rime, Steelcut, Steelcut Trio, Twill Weave, Vancouver, Vidar, Wooly

Upholstery consumption for customers' own material

A+B: Textile upholstery: 5,8~m / 6.34~yds C: Textile upholstery: 5,6~m / 6.1~yds D: Textile upholstery: 4,7~m / 5.14~yds E: Textile upholstery: 5,5~m / 6.1~yds F+G: Textile upholstery: 5,5~m / 6.1~yds H: Textile upholstery: 3,4~m / 3.7~yds I: Textile upholstery: 2,9~m / 3.2~yds J+K: Textile upholstery: 2,9~m / 3.2~yds J+K: Textile upholstery: 2,9~m / 3.2~yds



Tests, Labels & Certifications

Eco-Labels & Certificates DECLAR

VOC — Bifma X 7.1 VOC — CDPH 01350

Safety & Regulations $\qquad\qquad$ EAC Certificate

Technical Bulletin (TB)
TSCA Title VI – formaldehyde

Strength, Durability $\boldsymbol{\delta}$

Stability

BIFMA X5.4 — Lounge & Public Seating

EN 1022 Furniture EN 16139-L2 Furniture

Upholstered Muuto products that have the Declare Living Building Challenge Compliant certification only have the certification when upholstered with the following Kvadrat textiles: Balder, Canvas, Clara, Clay, Coda, Divina, Divina MD, Divina Mélange, Fiord, Hallingdal, Hero, Remix, Re-wool, Rime, Steelcut, Steelcut Trio, Vidar and Twill Weave. EU/US versions upholstered with a large selection of Kvadrat textiles are tested to VOC CDPH 01350 and VOC Bifma X7.1.: Balder, Canvas, Clara, Clay, Divina, Divina MD, Divina Mélange, Fiord, Hallingdal, Hero, Remix, Rewool, Rime, Steelcut, Steelcut Trio, Still, Vidar, Twill weave, Refine Leather and Easy leather.

Explore Assets DOWNLOADSITE

Create your own PRODUCT PLANNER



CONNECT MODULAR SOFA—ORDER GUIDE

Designed with long, elegant lines, the Connect Modular Sofa's details of its small feet underneath for a hovering, light sentiment and pointy corners allow for the design to bring character to any space.

Create your own Connect Modular Sofa by choosing from II modules, following the guidelines below.

Visit planner.muuto.com to create your own configuration online.

Create your own Connect Configuration

1. SEATING MODULES

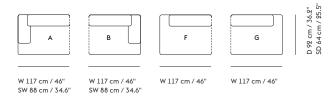
Select your desired seating modules.

Add the item numbers of the desired textile separately

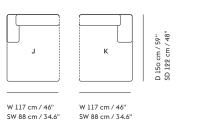
Note

You can only connect seating modules with pre-mounted linking brackets on the sides, illustrated here with dotted lines. Please note that the modules H & I can only be used as a freestanding ottoman and not part of the sofa configuration.

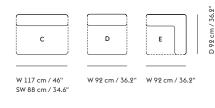
END MODULES



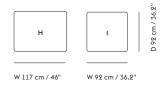
END & LOUNGE MODULES



CENTER & CORNER MODULES

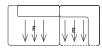


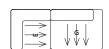
FREESTANDING MODULES



Textile direction

Corner Module E is designed to be used as corner. If used as End Module with armrest, the textile direction can differ. Modules connected on the left side of Corner Module E will have the same textile direction. The textile direction of modules connected on the right side will run into the opposite direction.

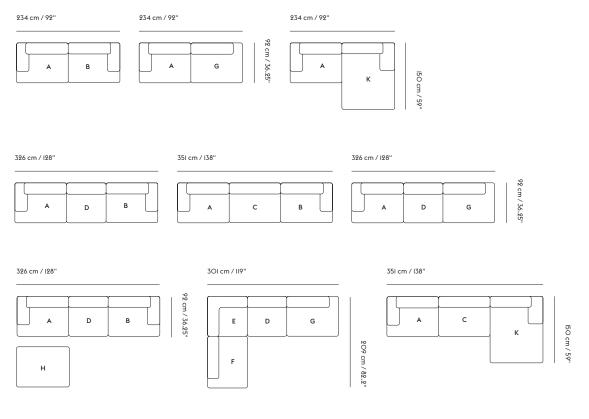






CONNECT MODULAR SOFA—ORDER GUIDE

INSPIRATION FOR YOUR CONFIGURATION



General note
The total dimensions of the configurations are indicative and can vary depending on how close the modules are placed as well as how many