
# **Expand**

Design by Sami Kallio (ENG) Installation manual

© Gebrauchsanweisung

F Mode D'emploi

(NO) Bruksanvisning



# **Northern**

### Expand dining table Circular D120

#### Warnings

- 1. Be careful when unwrapping the product, not to damage the surface.
- 2. The table should be stored and used indoors only.
- Make sure to tighten the legs well during installation, and retighten later if needed.
- 4. Make sure the table is placed on a smooth surface.
- 5. Do not sit on the table.
- 6. Do not place sharp items directly on the table top.
- Do not place the table near heating sources such as wood burning stoves or radiators. The air temperature should be 15°C-25°C with a humidity of 40-60%.
- 8. Avoid placing your wooden furniture in direct sunlight as it might affect the colour of the wood.
- Oiled oak will develop a natural and beautiful patina over time.
  To extend the life of the wood, it is necessary that you regularly take care of your wooden furniture.

#### Maintenance and cleaning instructions

Please visit our updated webpage for information on solid wood furniture, maintenance and cleaning instructions: *northern.no/maintenance-wood* or scan the QR-code below.



## Installation instruction

ENG

Follow numbers in order for installation.

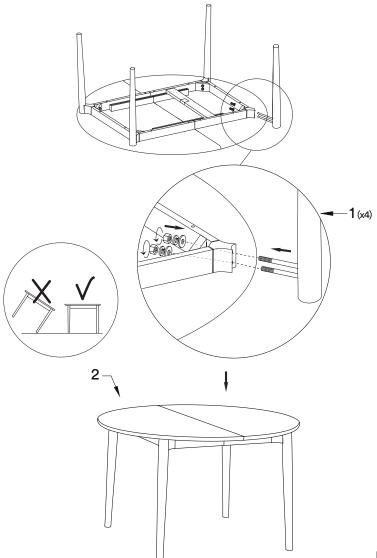
Folge der Montageanleitung in der angegebenen Reihenfolge.

You need:

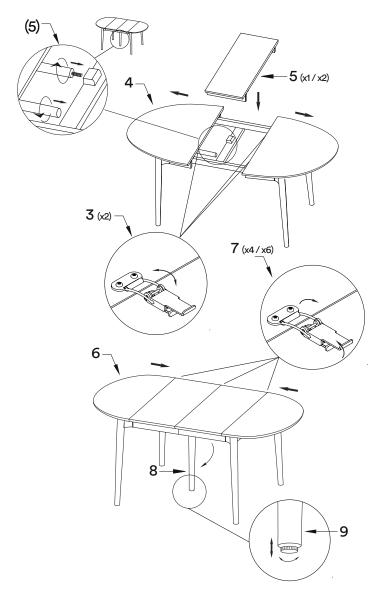


Les chifferes montrent l'ordre recommandé pour monter.

Siffer viser rekkefølge for montering.



**Northern** 



#### Contact info

Northern.no AS Bygdøy allé 68 0265 Oslo Norway Phone: +47 40 00 70 37 Email: post@northern.no

Web: northern.no

Facebook: Northern.no Instagram: northern.no

More information about our products and updated user manuals are available on our website.

## **Northern**